MASABA



Portable Bin Feeder

Portable 2 Bin Feed Plant

Main Frame and Chassis

- Tandem Axle Chassis
- Heavy Duty Wide Flange Beam Frame
- (8) 11 x 22.5R radial tires
- Brakes
- Lights
- Mudflaps

Hoppers

- Dual 8' x 14' hoppers
- Volume: 12.25 cubic yards
- Constructed from 1/4" mild steel
- Manual metering gates
- Square tube supports to chassis

36" Discharge Conveyor

- 15 hp
- 10" Channel Main Frame
- CEMA C Idlers
- 3 Ply Belting
- Mechanical Splice
- Dodge TA5 Gear Reducer
- Belt Scraper

36" Under Bin Conveyor

- **15 hp** electric
- 10" Channel Main Frame
- CEMA C Idlers
- 3 Ply Belting
- Mechanical Splice
- Dodge TA#5 Gear Reducer

Features

- (1) Coat 2-part Urethane Primer
- (1) Coat 2-part Urethane Paint
- Steel-shot blasted
- (2) Owner's manual for start-up and maintenance
- Guards
- (2) 20 Ton Screw Jacks

Options

- Switchgear
 - NEMA 4 Enclosure
 - Variable Frequency Drive
- Vulcanized Belt Splice

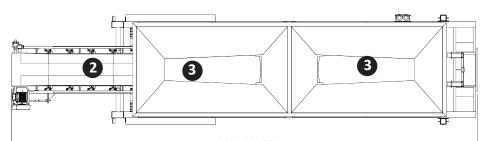




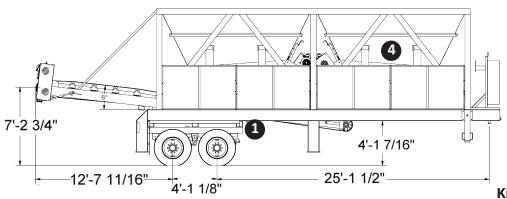
1617 317th Street - PO Box 345, Vermillion, South Dakota 57069 USA, www. masabainc.com, 877-627-2220 or 605-624-9555

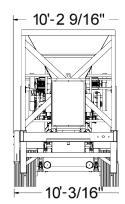
BENEFITS OF MASABA

Our Portable 2 Bin Feed Plants are built with the same strength and toughness you expect from all of our equipment. The Masaba Strong Tandem Axle Chassis (1) makes this plant completely portable and easily maneuverable around your operation and the 36" Discharge Conveyor (2) with 3-Ply Belting will make for easy, reliable unloading of your bins. The dual 1/4" Mild Steel Hoppers (3) are built to last and are secured to the chassis with square steel tubing (4).



43'- 1/16"—





King Pin Weight: 8,170 lbs Axle Weight: 22,230 lbs

NOTE: Listed weights are not exact. Actual weights will vary based on axle configuration, options, etc.



36" Axle End Discharge Conveyor



Wide Flange Beam Chassis



Steel Tubing Hopper Supports



MASABAinc.com 1-877-627-2220 info@MASABAinc.com

REVISION December 2013

NOTE: SPECIFICATIONS ARE SUBJECT TO CHANGE WITHOUT NOTICE: Because MASABA, Inc. may use in its catalog & ilterature, field photographs of its products which may have been modified by the owners, products furnished by MASABA, Inc. may not necessarily be as illustrated therein. Aso continuous design progress makes it necessary that specifications be subject to change without notice. All sales of the products of MASABA, Inc. are subject to the provisions of its standard warranty. MASABA, Inc. does not warrant that its products furnished by the ser and will be dependent upon the area and the use to which the product is put by the user. In some photographs, guards may have been removed for illustrative purposes only. This equipment should not be operated without all guards attached in their normal position. Placement of guards and other safety equipment is often dependent upon the area and the use to which the product is put. A safety study should be made by the user of the application, and, if required, additional guards, warning signs and other safety devices should be installed by the user.